

Please write clearly in b	block capitals.		
Centre number		Candidate number	
Surname			
Forename(s)			
Candidate signature			

A-level CHEMISTRY

Paper 1 Inorganic and Physical Chemistry

Tuesday 4 June 2019

Afternoon

Time allowed: 2 hours

Materials

For this paper you must have:

- the Periodic Table/Data Sheet, provided as an insert (enclosed)
- a ruler with millimetre measurements
- a scientific calculator, which you are expected to use where appropriate.

Instructions

- Use black ink or black ball-point pen.
- Fill in the boxes at the top of this page.
- Answer all questions.
- You must answer the questions in the spaces provided. Do **not** write outside the box around each page or on blank pages.
- All working must be shown.
- Do all rough work in this book. Cross through any work you do not want to be marked.

Information

- The marks for questions are shown in brackets.
- The maximum mark for this paper is 105.

For Examiner's Use		
Question	Mark	
1		
2		
3		
4		
5		
6		
7		
8		
9		
TOTAL		



Answer all questions in the spaces provided.

0 1

Figure 1 shows an incomplete Born–Haber cycle for the formation of caesium iodide. The diagram is not to scale.

Figure 1

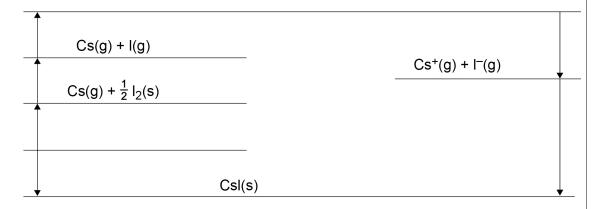


Table 1 gives values of some standard enthalpy changes.

Table 1

Name of enthalpy change	∆ <i>H</i> ^e / kJ mol ⁻¹
Enthalpy of atomisation of caesium	+79
First ionisation energy of caesium	+376
Electron affinity of iodine	-314
Enthalpy of lattice formation of caesium iodide	– 585
Enthalpy of formation of caesium iodide	-337

0 1 Complete **Figure 1** by writing the formulas, including state symbols, of the appropriate species on each of the two blank lines.

[2 marks]

0 1 2 Use **Figure 1** and the data in **Table 1** to calculate the standard enthalpy of atomisation of iodine.

[2 marks]

Standard enthalpy of atomisation of iodine kJ mol⁻¹

- 0 1 . 3
- The enthalpy of lattice formation for caesium iodide in **Table 1** is a value obtained by experiment.

The value obtained by calculation using the perfect ionic model is -582 kJ mol⁻¹

Deduce what these values indicate about the bonding in caesium iodide.

[1 mark]

- 0 1 . 4
- Use data from Table 2 to show that this reaction is not feasible at 298 K

$$Csl(s) \to Cs(s) + \frac{1}{2}l_2(s)$$
 $\Delta H^e = +337 \text{ kJ mol}^{-1}$

Table 2

	CsI(s)	Cs(s)	l ₂ (s)
S ^e / J K ⁻¹ mol ⁻¹	130	82.8	117

[4 marks]

0 2	Time of flight (TOF) mass spectrometry can be used to analyse large molecules such as the pentapeptide, leucine encephalin ($\bf P$).		
	P is ionised by electrospray ionisation and its mass spectrum is shown in Figure 2.		
	Figure 2		
	Abundance		
	0 556		
	m/z		
0 2 . 1	Describe the process of electrospray ionisation.		
	Give an equation to represent the ionisation of P in this process.		
	Description		
	Equation		



0 2.2	What is the relative molecular mass of P ? Tick (✓) one box.		[1 mark]
	555 556	6	557
0 2.3	A molecule Q is ionised by electron in The \mathbf{Q}^+ ion has a kinetic energy of 2. This ion takes 1.23 x 10^{-5} s to reach The length of the flight tube is 1.50 n	$.09 \times 10^{-15} \text{ J}$ the detector.	ometer.

Calculate the relative molecular mass of **Q**.

$$KE = \frac{1}{2}mv^2$$
 where $m = \text{mass (kg)}$ and $v = \text{speed (m s}^{-1})$

The Avogadro constant, $L = 6.022 \times 10^{23} \text{ mol}^{-1}$

[5 marks]

Relative molecular mass



0 3	This question is about periodicity, the Period 4 elements and their compounds.	outs
0 3.1	State the meaning of the term periodicity. [1 mail	rk]
		_ _ _
0 3.2	Identify the element in Period 4 with the highest electronegativity value. [1 mail	rk]
0 3.3	Identify the element in Period 4 with the largest atomic radius. Explain your answer. [3 mark]	(s]
	Element	_
	Explanation	_
		_
0 3.4	The equations for two reactions of arsenic(III) oxide are shown.	
	$As_2O_3 + 6HCl \rightarrow 2AsCl_3 + 3H_2O$	
	$As_2O_3 + 6NaOH \rightarrow 2Na_3AsO_3 + 3H_2O$	
	Name the property of arsenic(III) oxide that describes its ability to react in these two ways. [1 mail]	
	į i mai	, K.j
0 3 . 5	Complete the equation for the formation of arsenic hydride. [1 mail]	rk]
	As_2O_3 + Zn + $HNO_3 \rightarrow AsH_3$ + $Zn(NO_3)_2$ + H_2O	7



0 4 Figure 3 shows some reactions of aqueous iron ions. Figure 3 **Reaction 2** Reaction 1 Concentrated HCl(aq) $Na_2CO_3(aq)$ $[Fe(H_2O)_6]^{3+}$ — → Precipitate J Solution containing Complex ion L Reaction 3 $[Fe(H_2O)_6]^{2+}$ Reaction 4 Concentrated NH₃(aq) Precipitate M 0 4 . 1 Give the formula of **Precipitate J** and state its colour. Give an equation for Reaction 1. [3 marks] Formula of **J** Colour Equation 0 4 . Give the formula of L and an equation for Reaction 2. [2 marks] Formula of **L** Equation Suggest a reagent for Reaction 3. [1 mark]





0 4.4	Give the formula of Precipitate M and state its colour. [2 marks]
	Formula of M
	Colour
0 4 . 5	Transition metal complexes have different shapes and many show isomerism.
	Describe the different shapes of complexes and show how they lead to different types of isomerism. Use examples of complexes of cobalt(II) and platinum(II).
	You should draw the structures of the examples chosen. [6 marks]



	Do not write outside the
	box
	14

Turn over ▶



0 5	This question is about some Group 7 compounds.
0 5.1	Solid sodium chloride reacts with concentrated sulfuric acid.
	Give an equation for this reaction. State the role of the sulfuric acid in this reaction. [2 marks]
	Equation
	Role
0 5.2	Fumes of sulfur dioxide are formed when sodium bromide reacts with concentrated sulfuric acid.
	For this reaction • give an equation
	• give one other observation
	• state the role of the sulfuric acid. [3 marks]
	Equation
	Observation
	Role
0 5 . 3	Chlorine reacts with hot aqueous sodium hydroxide as shown in the equation.
	$3Cl_2 + 6NaOH \rightarrow NaClO_3 + 5NaCl + 3H_2O$
	Give the oxidation state of chlorine in $NaClO_3$ and in $NaCl$ [1 mark]
	NaClO ₃
	NaCl



0 5 . 4	State, in terms of redox, what happens to chlorine in the reaction in Question	05.3. [1 mark]

0 5 Solution Y contains **two** different negative ions.

To a sample of solution \mathbf{Y} in a test tube a student adds

- · silver nitrate solution
- · then an excess of dilute nitric acid
- finally an excess of concentrated ammonia solution.

The observations after each addition are recorded in **Table 3**.

Table 3

Reagent added to solution Y	Observation
silver nitrate solution	cream precipitate containing compound D and compound E
excess dilute nitric acid	cream precipitate D and bubbles of gas F
excess concentrated ammonia solution	colourless solution containing complex ion G

Give the formulas of D , E and F .
Give an ionic equation to show the formation of E .
Give an equation to show the conversion of D into G

Give an equation to show the conversion of D into G.	[6 marks]
Formula of D	
Formula of E	
Formula of F	_
Ionic equation to form E	
Equation to show the conversion of D into G	

Turn over ▶



0 6

A student does an experiment to determine the percentage of copper in an alloy.

The student

- reacts 985 mg of the alloy with concentrated nitric acid to form a solution (all of the copper in the alloy reacts to form aqueous copper(II) ions)
- pours the solution into a volumetric flask and makes the volume up to 250 cm³ with distilled water
- shakes the flask thoroughly
- transfers 25.0 cm³ of the solution into a conical flask and adds an excess of potassium iodide
- uses exactly 9.00 cm³ of 0.0800 mol dm⁻³ sodium thiosulfate (Na₂S₂O₃) solution to react with all the iodine produced.

The equations for the reactions are

$$2Cu^{2+} + 4I^{-} \rightarrow 2CuI + I_{2}$$

$$2S_2O_3^{2-} + I_2 \rightarrow 2I^- + S_4O_6^{2-}$$

0 6 . 1

Calculate the percentage of copper by mass in the alloy.

Give your answer to the appropriate number of significant figures.

[6 marks]

% copper _____



0 6.2	Suggest two ways that the student could reduce the percentage uncertainty measurement of the volume of sodium thiosulfate solution, using the same apparatus as this experiment.	in the
		[2 marks]
	1	
	2	
	2	
0 6 . 3	State the role of iodine in the reaction with sodium thiosulfate.	[1 mark]
0 6 . 4	Give the full electron configuration of a copper(II) ion.	
	Give the fair closurer comigaration of a copper(ii) ion.	[1 mark]
0 6 . 5	Copper(I) iodide is a white solid.	
	Explain why copper(I) iodide is white.	[O manulca]
		[2 marks]
	Question 6 continues on the next page	





Do not	write
outside	e the
ha	v

0 6.6	lodine vaporises easily.	outsi b
	Calculate the volume, in cm³, that 5.00 g of iodine vapour occupies at 185 °C and 100 kPa	
	The gas constant $R = 8.31 \text{ J K}^{-1} \text{ mol}^{-1}$	
	Give your answer to 3 significant figures. [4 marks]	
		16
	Volume cm ³	



Do	not	writ
ou	tside	e the
	ho	~

0 7	Sulfur trioxide decomposes on heating to form an equilibrium mixture containing sulfur dioxide and oxygen. $2SO_3(g) \rightleftharpoons \ 2SO_2(g) + O_2(g)$		
0 7.1	A sample of sulfur trioxide was heated and allowed to reach equilibrium at a given temperature. The equilibrium mixture contained 6.08 g of sulfur dioxide.		
	Calculate the mass, in g, of oxygen gas in the equilibrium mixture. [2 marks]		
	Mass9		
	Question 7 continues on the next page		



0 7 . 2

A different mass of sulfur trioxide was heated and allowed to reach equilibrium at 1050 $\ensuremath{\mathrm{K}}$

$$2SO_3(g) \rightleftharpoons 2SO_2(g) + O_2(g)$$

The amounts of each substance in the equilibrium mixture are shown in Table 4.

Table 4

Substance		Amount at equilibrium / mol
sulf	ur trioxide	0.320
sulf	ur dioxide	1.20
оху	gen	0.600

For this reaction at 1050 K the equilibrium constant, $K_p = 7.62 \times 10^5 \, \text{Pa}$

Calculate the mole fraction of each substance at equilibrium. Give the expression for the equilibrium constant, K_p Calculate the total pressure, in Pa, of this equilibrium mixture.

[4 marks]

Mole fraction SO ₃	
Mole fraction SO ₂	
Mole fraction O ₂	
V	

Total pressure Pa

0 7.3	For this reaction at 1050 K the equilibrium constant, $K_p = 7.62 \times 10^5 \text{Pa}$ For this reaction at 500 K the equilibrium constant, $K_p = 3.94 \times 10^4 \text{Pa}$	outside box
	Explain how this information can be used to deduce that the forward reaction is endothermic.	
	[2 marks]	
0 7.4	Use data from Question 07.3 to calculate the value of K_p , at 500 K, for the equilibrium represented by this equation. Deduce the units of K_p	
	$SO_3(g) \rightleftharpoons SO_2(g) \ + \frac{1}{2}O_2(g)$ [2 marks]	
	\mathcal{K}_{p}	
	Units	10
	Turn over for the next question	

Turn over ►

0 8	This question is about structure and b	oonding.	
0 8.1	Draw a diagram to show the stronges ethanol (C ₂ H ₅ OH) in the liquid phase.	t type of interaction between two molec	cules of
	lucture all laws pairs and portial above	vaa in vassuudia suurus	
	Include all lone pairs and partial charg		[3 marks]
0 8 . 2	Methoxymethane (CH ₃ OCH ₃) is an iso	omer of ethanol.	
	Table 5 shows the boiling points of et	hanol and methovymethane	
	Table 5 shows the boiling points of et		
		Table 5	
	Compound	Boiling point / °C	
	ethanol	78	
	methoxymethane	-24	
	In terms of the intermolecular forces in	nvolved, explain the difference in boilin	g points. [3 marks]

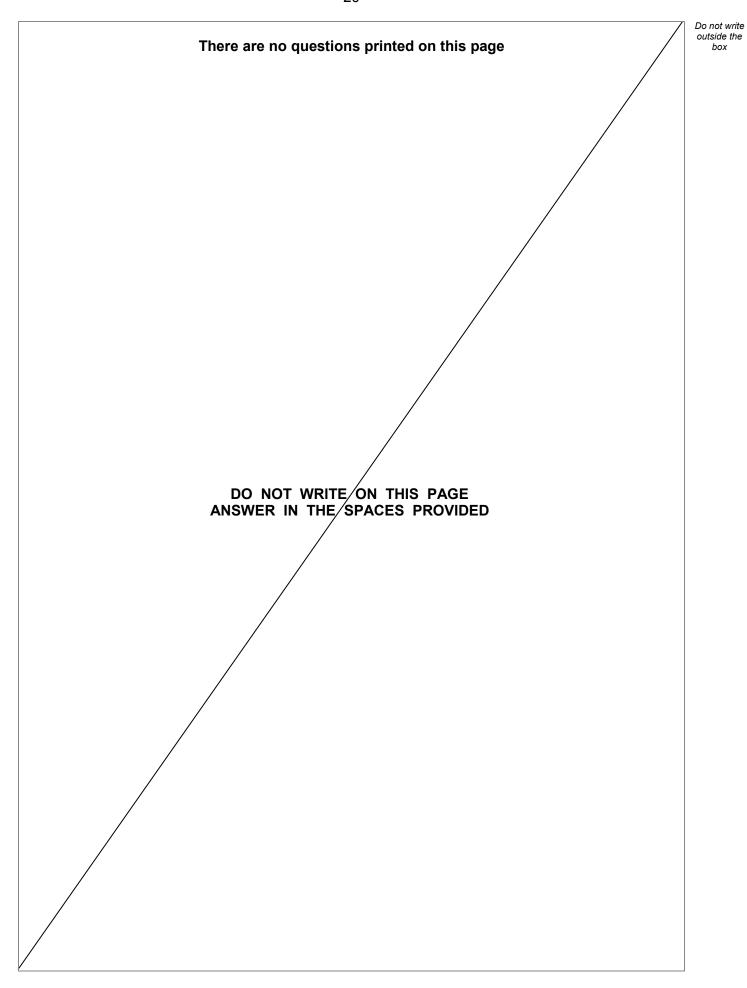


			Do not write
	Extra space		outside the box
0 8.3	-	Cl_3 molecule and the shape of the ClF_4^- ion. electrons that influence the shapes.	
		xygen atom is attached to the phosphorus atom by a electrons from phosphorus.	
	Name each shape.		
	Suggest a value for the bo	nd angle in ClF₄¯	
	Shape of POCl ₃	Shape of ClF ₄ ⁻ [5 marks]	
	N () () () ()		
	Name of shape of POCl ₃		
	Name of shape of ClF ₄		11
	Bond angle in ClF ₄	-	

Turn over for the next question



Turn over ►





	21	
0 9	This question is about different pH values.	Do not write outside the box
0 9.1	For pure water at 40 °C, pH = 6.67 A student thought that the water was acidic.	
	Explain why the student was incorrect.	
	Determine the value of K_w at this temperature.	
	[4 marks] Explanation	
	\mathcal{K}_{w} mol 2 dm $^{-6}$	
	Question 9 continues on the payt ness	
	Question 9 continues on the next page	

Turn over ▶

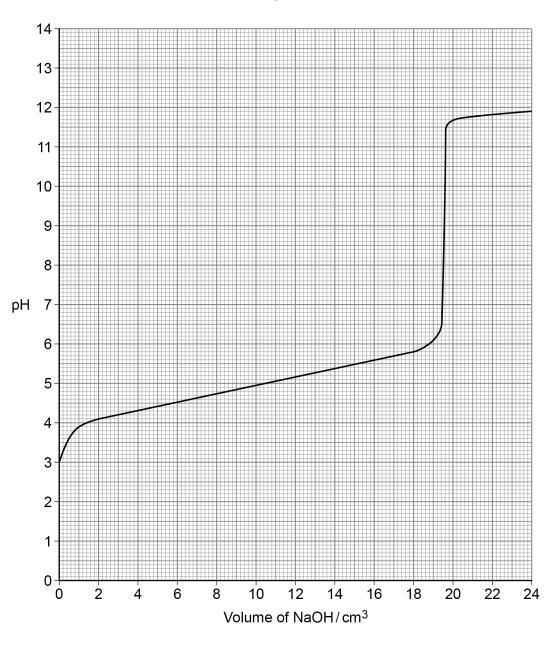


0 9 . 2

Sodium hydroxide solution was added gradually from a burette to 25 cm 3 of 0.080 mol dm $^{-3}$ propanoic acid at 25 $^{\circ}$ C The pH was measured and recorded at regular intervals.

The results are shown in Figure 4.

Figure 4





Use Figure 4 to determine the value of K_a for propanoic acid at 25 °C	
Show your working.	

[3 marks]

K a	mol dm ⁻³

0 9. **3** Suggest which indicator is the most appropriate for the reaction in Question **09.2**? Tick (✓) **one** box.

[1 mark]

Indicator	pH range	Tick (✓) one box
methyl orange	3.1 – 4.4	
bromothymol blue	6.0 – 7.6	
cresolphthalein	8.2 – 9.8	
indigo carmine	11.6 – 13.0	

Question 9 continues on the next page



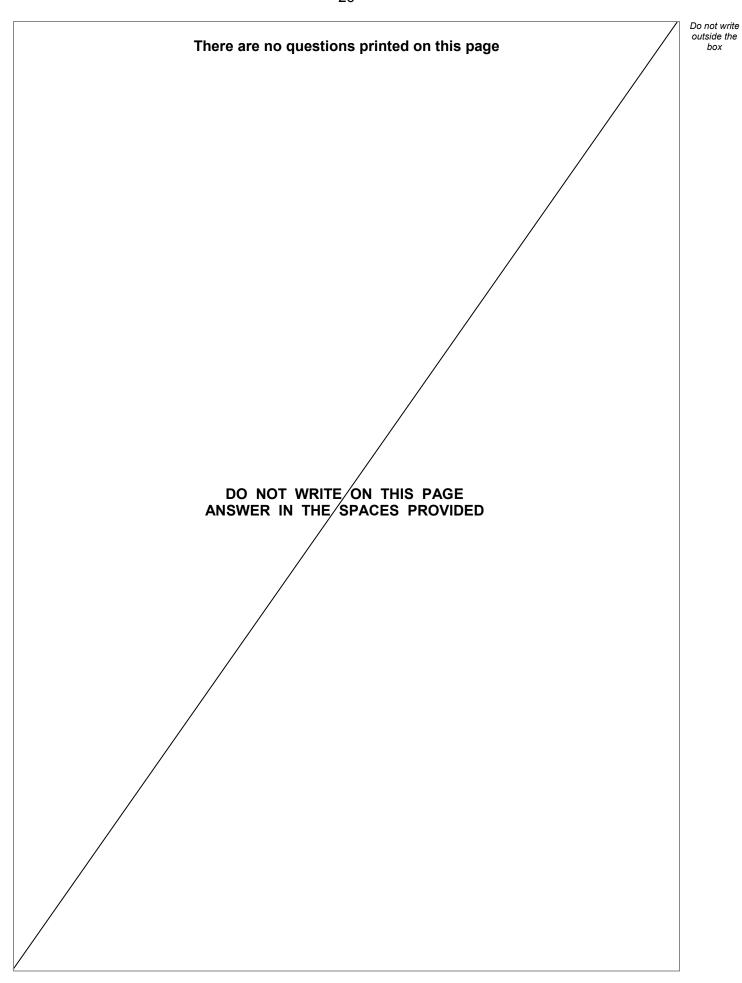
Turn over ▶

0 9.4	A student prepared a buffer solution by adding 0.0136 mol of a salt KX to 100 cm ³ of a 0.500 mol dm ⁻³ solution of a weak acid HX and mixing thoroughly.
	The student then added 3.00×10^{-4} mol of potassium hydroxide to the buffer solution.
	Calculate the pH of the buffer solution after adding the potassium hydroxide.
	For the weak acid HX at 25 °C the value of the acid dissociation constant, $K_a = 1.41 \times 10^{-5} \text{mol dm}^{-3}$.
	Give your answer to two decimal places. [6 marks]
	nΗ




Do not write outside the 0 9.5 A buffer solution has a constant pH even when diluted. Use a mathematical expression to explain this. [1 mark] **END OF QUESTIONS**











There are no questions printed on this page DO NOT WRITE ON THIS PAGE ANSWER IN THE SPACES PROVIDED Copyright information For confidentiality purposes, from the November 2015 examination series, acknowledgements of third-party copyright material will be published in a

For confidentiality purposes, from the November 2015 examination series, acknowledgements of third-party copyright material will be published in a separate booklet rather than including them on the examination paper or support materials. This booklet is published after each examination series and is available for free download from www.aqa.org.uk after the live examination series.

Permission to reproduce all copyright material has been applied for. In some cases, efforts to contact copyright-holders may have been unsuccessful and AQA will be happy to rectify any omissions of acknowledgements. If you have any queries please contact the Copyright Team, AQA, Stag Hill House, Guildford, GU2 7XJ.

Copyright © 2019 AQA and its licensors. All rights reserved.





Do not write outside the